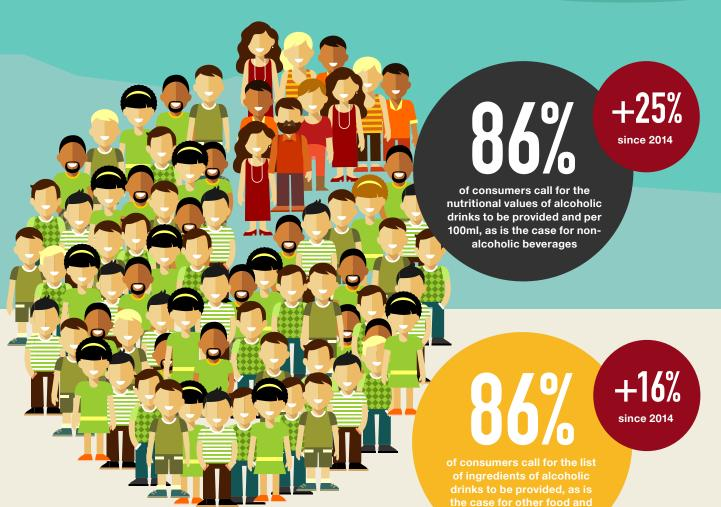


The latest GfK consumer survey shows that an increasing and impressive number of European consumers want alcoholic beverages to indicate the nutritional information per 100ml and to list their ingredients like other beverages already have to do. The vast majority of them already uses a mix of offline and online tools to access this information.*

EUROPEAN CONSUMERS INCREASINGLY CALLING FOR NUTRITION INFORMATION TO BE PROVIDED PER 100ML





EUROPEAN CONSUMERS INCREASINGLY CALLING FOR THE LIST OF INGREDIENTS OF ALCOHOLIC BEVERAGES

*The 2016 GfK survey researched over 9000 European adults in 9 EU countries (FR, DE, NL, DK, IT, ES, RO, PL, UK) representing about 80% of the EU population. Consumers were asked whether all food and drink producers (including alcoholic and non-alcoholic) should provide the list of ingredients and the nutrition declaration (energy value, fat, saturated fat, carbohydrates, sugars, proteins and salt) of their products according to the current rules (per 100g/ml).





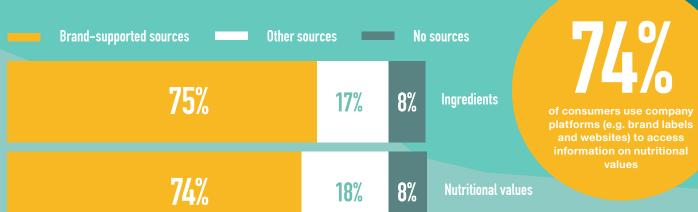
CONSUMERS EMBRACING DIGITAL FOR ACCESSING INGREDIENTS AND NUTRITION INFORMATION*

To access the information, consumers are using multiple sources, with primarily a mix of traditional and digital sources.

of consumers use digital sources to access the nutrition and ingredient information of alcoholic beverages, alone or in combination with offline sources

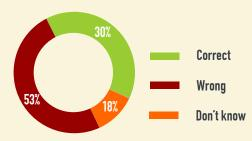


CONSUMERS ARE MOSTLY USING BRAND-SUPPORTED INFORMATION SOURCES*



THE KNOWLEDGE GAP IN EUROPE

WHICH BEVERAGE CONTAINS
THE MOST CALORIES FOR THE
SAME VOLUME? **















Whisky (100ml)	White wine (100ml)	Red wine (100ml)	Beer 4.5 to 5.5% abv (100ml)	Orange juice (100ml)	NA/Bee < 1% abv (100ml)
245	96	82	46	45	26
KCAL	KCAL	KCAL	KCAL	KCAL	KCAL

^{*} The 2016 GfK survey researched over 9000 European adults in 9 EU countries (FR, DE, NL, DK, IT, ES, RO, PL, UK) representing about 80% of the EU population. Consumers were asked which information sources they use to access ingredients and nutrition information for food and drink products.

^{**} The 2014 GfK survey additionally asked which contained, from a list of beverages, the most calories for the same volume.